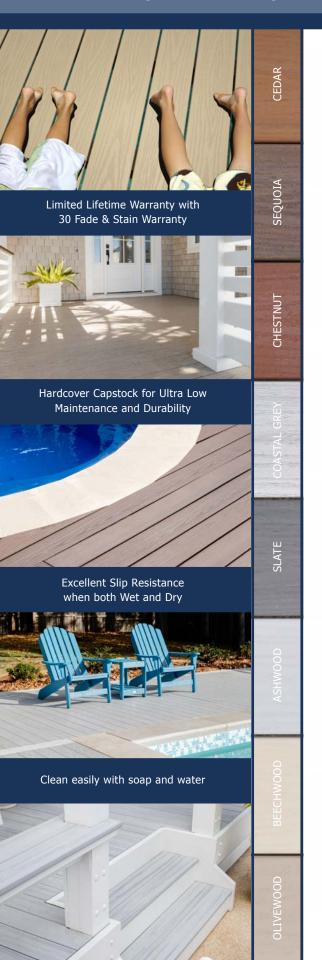




Advance to the Next Generation of Capped Cellular Decking with Endeck™

KEY FEATURES

EXPERIENCE THE ENDECK ADVANTAGES





DUAL SIDED BOARD

Endeck is Dual Sided/Reversible with textured wood grain on both sides.



LESS HEAT BUILDUP

Endeck absorbs and retains Less Heat for a Cooler Walking surface.



FIRE RESISTANT

Endeck achieves a Class A Flame Spread rating, making it the perfect choice for decks in wildfire-prone areas.



SUBMERSIBLE

Endeck is fully submersible and contains no wood fiber to absorb moisture.



LIGHTWEIGHT

Endeck is lighter weight than comparable composite deck boards.



GROUND CONTACT SAFE

Endeck is safe for ground contact applications.

BOARD OPTIONS

DECKING AND FASCIA BOARD DIMENSIONS

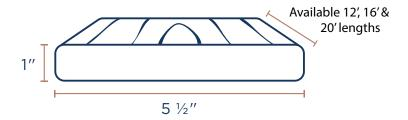
Endeck Deck Boards are double sided/reversible boards offered in a full, square shoulder profile.

DECK BOARD



Endeck is Rated for 18" On Center Joist Spacing.

Recommended standard 16" O. C. Joist Spacing.





Endeck Fascia boards are double sided/reversible boards for covering band boards of your deck and dock or perfect for ripping into riser boards for stairs.

FASCIA BOARD



Available in 12' lengths

11 3/4"

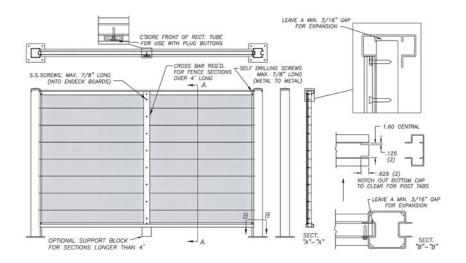




Beautiful, durable, and low maintenance Privacy Screens and Enclosures can be created utilizing our **Universal Enclosure System** with Endeck as the Infill.

This combination creates a rust free, low maintenance system to last a lifetime.





Privacy Screens and Outdoor Showers are perfect projects with Endeck's Dual Sided Wood Grain Finish and light weight.

Our **Universal Enclosure System** components are offered in mill finish aluminum ready for painting or powder coating.



Endeck is an excellent choice for exterior facades whether on commercial or residential projects. We offer exceptional performance in open joint wall cladding designs for storefront renovations of all types. The Sign Industry has adopted Endeck as an incredibly versatile building product with exceptional aesthetics, workability, and durability. Endeck works easy like wood, but requires no staining or painting. Endeck is light weight compared to composite and treated wood for an easier installation and ultra-low maintenance in elevated areas.



RECOMMENDED FASTENER OPTIONS INCLUDE:

- Starborn Industries:
 - Pro Plug Hidden Fastener System
 - Cap Tor XD Color Matched Screws for Wood or Metal applications
- Camo Marksman Pro Hidden Fastener System
- Hid Fast Hidden Fastener System
- Compatible with many other decking screws





UNIVERSAL STYLE AND APPEAL

SOFT EARTHY COLORS TO COMPLEMENT HOME AND LANDSCAPE

Endeck Woodland Series is our timeless classic decking meeting the most stringent code approval and fire safety.

Woodland™ Series is available in soft earthy colors to complement home and landscape and is a favorite amongst coastal communities as the light colors beautifully complement beach-side estates. These light colors stay cool to the touch in direct sun, ensuring a barefoot friendly deck even in the harshest environments.

Endeck captures the classic look and feel of real wood without the time and expense of yearly maintenance. Endeck's Woodland Series with Hardcover Capstock ensures years of low maintenance, luxury living with the security of a Class A Flame Spread Rating (ASTM E84 Tested).



LESS HEAT BUILDUP

Ashwood COOL COLLECTION






Beechwood COOL COLLECTION





Olivewood





BOLD HARDWOOD AESTHETICS

HIGH PERFORMANCE, UNMATCHED DURABILITY AND ULTRA-LOW MAINTENANCE

Endeck Forest Series employs our exclusive HardCover™ Capstock, a higher performance outer surface delivering unmatched durability and ultra-low maintenance.

Just like real wood, our decking has a natural grain and texture that varies from board to board for a truly authentic finished deck. Forest™ Series is definitely a strong visual statement with a deeply embossed wood grain and rich, dark colors with subtle variegation only found on the most expensive, exotic hardwoods.

Additionally, these deep beautiful colors also offer an impressive 30 Year Fade and Stain warranty with QUV testing showing a consistent fading of less than 5 Delta E.



Cedar



Sequoia



Chestnut



Slate



Coastal Grey





WHY IS ENDECKTM THE PERFECT CHOICE FOR YOUR NEXT DECK OR DOCK PROJECT?

BEFORE ENDECK AFTER ENDECK

Beautiful, Low Maintenance, Hassle-Free

- Ultra-low maintenance, cleans up in a snap
- Three solid, earthy colors (Woodland)
- Five exotic, variegated colors (Forest)
- Impervious to bug infestations, no termites
- No wood fillers or cellulose to rot
- Fade resistant
- Eco-friendly recyclable
- Does not support mold or mildew growth
- Excellent traction wet or dry

Easy to Install, with a Top Notch Warranty


- Excellent limited lifetime warranty
- Reversible deck board results in less waste
- · Lightweight, easy to install
- Installs with a variety of fasteners
- Commercial and residential applications
- Available in 12', 16' and 20' lengths
- 12' matching Fascia

Contact Us Today!

For more information, contact your local dealer below.

Safe, Kid and Pet Friendly

- No splinters or nail pops
- Stays cooler underfoot
- Stain resistant
- Superior flame spread ratings
- Textured non-slip surface
- · Perfect for high traffic areas







FOREST SERIES

Capped Cellular PVC Deck Board & Fascia - Variegated Colors

1" x 5.5" Deck Boards: 60 pc Master Bundles 7/16" x 11-7/8" Fascia: 39 pc Master Bundles

No Need to Paint Endeck! Information provided for matching items you may wish to paint.

FOREST SERIES COLOR MATCHING

CEDAR - BEHR ULTRA BASE: UL 9853 (8 oz) **CLRNT** <u>CL</u> FL **KXL** LL ΟZ n 0 Λ 384th 186 61 18 310 Bar Code: 080424627329

CHESTNUT- BEHR ULTRA BASE: UL 9853 (8 oz) **CLRNT** BLFL **KXL** LL ΟZ Ω 0 Λ 384th 78 15 220 261 Bar Code: 080424627332

SEQUOIA - BEHR ULTRA BASE: UL 9853 (8 oz) **CLRNT** <u>KXL</u> ΟZ 0 n

384th 104 Bar Code: 080424627330

COASTAL GREY - BEHR ULTRA BASE: UL 9854 (8 oz)

361

CLRNT CL EL FL 07 0 0 384th 38 60 35 Bar Code: 080424627328

SLATE - BEHR ULTRA BASE: UL 9853 (8 oz) **CLRNT** FL **KXL** DL EL ΟZ 0 0 0 23 384th 62 308 181

Bar Code: 080424627331

WOODLAND SERIES

Capped Cellular PVC Deck Board & Fascia - Solid, Non-Variegated Colors

1" x 5.5" Deck Boards: 60 pc Master Bundles 7/16" x 11-7/8" Fascia: 39 pc Master Bundles

No Need to Paint Endeck! Information provided for matching items you may wish to paint.

51

WOODLAND SERIES COLOR MATCHING

ASHWOOD - BEHR ULTRA BASE: UL 9850 (8 oz) <u>CLRNT</u> <u>CL</u> EL <u>FL</u> ΟZ 91

384th 40 Bar Code: 080424627326


BEECHWOOD - BEHR ULTRA BASE: UL 9854 (8 oz)

<u>CL</u> CLRNT <u>EL</u> RL 0 ΟZ 0 384th 150 29 58 Bar Code: 080424627333

OLIVEWOOD - BEHR ULTRA BASE: UL 9854 SATIN (8 oz)

<u>CLRNT</u> <u>CL</u> EL <u>IL</u> 07 0 0 0 384th 199 71 206

Bar Code: 080424627334



1" x 5.5" Deck Boards Board x 12' WS-BW-192 Board x 16' WS-BW-240 Board x 20'

7/16" x 11-7/8" Fascia

WSFB-BW-144 Fascia x 12'

<u>OLIVEWOOD</u>

1" x 5.5" Deck Boards Board x 12' WS-OW-144

WS-OW-192 Board x 16' WS-OW-240 Board x 20'

7/16" x 11-7/8" Fascia

WSFB-OW-144 Fascia x 12'



EASTERN METAL SUPPLY

DOCK & DECK 07





Endeck Capped Cellular PVC Decking

Headcote® Deck Screws

305 Stainless Steel - #10 x 2-1/2"

Each Pack Includes Screws and 1 Tool

Color	305 SS (350 pcs)	305 SS (1050 pcs)	305 SS (1750 pcs)
Cedar	CD2305350	CD23051050	CD23051750
Chestnut	CN2305350	CN23051050	CN23051750
Sequoia	SQ2305350	SQ23051050	SQ23051750
Coastal Grey	CG2305350	CG23051050	CG23051750
Slate	SL2305350	SL23051050	SL23051750
Ashwood	AW2305350	AW23051050	AW23051050
Beechwood	BW2305350	BW23051050	BW23051750
Olivewood	OW2305350	OW23051050	OW23051750
0100111	0, ,, ,,,,	- (

316 Stainless Steel Available by Request





Screw Depth Setter

Screw Depth Setter

<u>Code</u> <u>Description</u>

BDA565A Screw Depth Setter - Flush (1 Tool)

Headcote® Trim Head Fascia Screws

305 Stainless Steel - #7 x 1-5/8"

350 pc Packs Include Screws and 1 Bit

330 pc Facks include Screws and 1 bit				
Color	100 pcs	350 pcs		
Cedar	CD3305100	CD3305400		
Chestnut	CN3305100	CN3305400		
Sequoia	SQ3305100	SQ3305400		
Coastal Grey	CG3305100	CG3305400		
Slate	SL3305100	SL3305400		
Ashwood	AW3305100	AW3305400		
Beechwood	BW3305100	BW3305400		
Olivewood	OW3305100	OW3305400		
316 Stainless	Steel Available b	y Request		



Pro-Plug® Kits (Plugs and Screws)

305 Stainless Steel - #10 x 2-1/2"

Each Kit Includes Screws, Plugs and 1 Tool

Lacif Nit includes ociews, Flugs and 1 1001				
	350 Screws	1050 Screws		
Color	<u>375 Plugs</u>	<u>1125 Plugs</u>		
Cedar	CD1305350	CD13051050		
Chestnut	CN1305350	CN13051050		
Sequoia	SQ1305350	SQ13051050		
Coastal Grey	CG1305350	CG13051050		
Slate	SL1305350	SL13051050		
Ashwood	AW1305350	AW13051050		
Beechwood	BW1305350	BW13051050		
Olivewood	OW1305350	OW13051050		

Pro-Plug® Kit

Pro-Plug® Screw Depth Setter

Pro-Plug® Screw Depth Setter

<u>Code</u> <u>Description</u>

BDA580 Pro-Plug® Screw Depth Setter - Plug Depth

EASTERN METAL SUPPLY

(1 Tool)



DECK AREA COVERAGE Deck Screws & Pro-Plug

Based on 16" Joist Spacing
Pack Size Coverage

350 100 SF 1050 300 SF 1750 500 SF

Fascia Screws

 Pack Size
 Coverage

 100
 40 LF

 350
 140 LF



DOCK & DECK 08 06/08/24



FL: 800-432-2204 • NC/DE/GA: 800-343-8154 • TX/LA: 800-996-6061 • MO/OH/IN: 888-822-6061

